


ITA16-GM-10C | DATASHEET

Area scan camera 1.6MP, Sony IMX273, CMOS Global shutter, 1/2.9", Mono, 1 GigE, POE, C mount





GEN**(i)**CAM





KEY ADVANTAGES

MADE IN ITALY Cameras designed and manufactured in Italy by Opto Engineering.

TOP QUALITY SERVICE 5 years warranty.

HIGH ROBUSTNESS Aluminum body & steel lens mount, shock & vibration certified, wide temperature range.

MAXIMUM CONNECTIVITY Isolated PoE supply, broad range of I/Os, serial communication.

HIGH PROCESSING CAPABILITY Large on-board image buffer, large FPGA.

EXCELLENT QUALITY/PRICE RATIO

The ITALA-G series is a series of GigE Vision industrial cameras designed and manufactured in Italy by Opto Engineering®.

KEY FEATURES







BURST



FAST







PRECISION

TIME

SCHEDULED ACTION COMMAND

API C++

REGION OF BINNING **INTEREST** AND DECIMATION

API C#





WINDOWS LINUX



emva

ΟΡΤΟ **ISOLATED I/O**

ENCODER

DUAL SERIAL INTERFACE

ΔΠΔΙ

EXPOSURE

MODBUS

SEQUENCER

API C

All product specifications and data are subject to change without notice to improve reliability, functionality, design or other. Photos and pictures are for illustration purposes only. Data are reported by design, actual lens performance may vary due to manufacturing tolerances.

ITA16-GM-10C | DATASHEET



SPECIFICATIONS

| Sensor Specification | | Camera Specification | | |
|----------------------|------|-----------------------------|-------------------------|-----|
| Megapixel | | 1.6 | Filter | |
| Resolution | | 1456 x 1088 | Frame rate ¹ | (fp |
| Sensor format | | 1/2.9" | Frame rate burst | (fp |
| Sensor diagonal | (mm) | 6.2 | Exposure time | |
| Pixel size | (µm) | 3.45 | ADC resolution | (bi |
| Sensor model | | IMX273 | Dynamic range | (dE |
| Sensor type | | CMOS | Gain range | (dE |
| Shutter | | Global | SNR | (dE |
| Chroma | | Mono | Image buffer | (M |
| | | | | |

Connectivity RJ45 Data connector Data interface 1 GigE I/O connector 12-pin Hirose 2x opto-isolated input I/O interface 4x opto-isolated output Serial interface RS232, RS485 Liquid lens controller no Enconder interface yes, incremental 12-24, PoE (IEEE 802.3af class 2) Power supply (V) Max power consumption² (W) 3.6

| Filter | | AR glass |
|-------------------------|-------|---|
| Frame rate ¹ | (fps) | 74.2 |
| Frame rate burst | (fps) | 125.9 |
| Exposure time | | 1 µs - 10 s |
| ADC resolution | (bit) | 10/12 |
| Dynamic range | (dB) | 70.2 |
| Gain range | (dB) | 0-48 |
| SNR | (dB) | 40.0011101135563 |
| Image buffer | (MB) | 384 |
| Image processing | | Binning, decimation, ROI, gamma, black level, LUT, defective pixel correction |
| Pixel formats | | Mono 8/ 10p/ 10Packed/ 12p/12Packed |
| Chunk data | | yes |
| User sets | | 3 |
| Timers/Counters | | 2/4 |
| Synchronization | | Free run, software trigger, hardware trigger, PTP (IEEE 1588) |

| Compl | iance |
|-------|-------|
|-------|-------|

| Standards | | GigE Vision 2.2, GenlCam, GenTL |
|---------------------|---------|--|
| Client software | | ITALA View or other GigE Vision 2.x software |
| Operating systems | | 64-bit Windows 10/11 |
| Operating systems | | Ubuntu 18.04/20.04/22.04 |
| | | EN 60068-2-27 |
| Shock and vibration | | EN 60068-2-6 |
| | | EN 60068-2-64 |
| Warranty | (years) | 5 |
| | | |

Environment

| Linvironment | | |
|------------------------------------|---|--|
| Operating temperature ³ | (°C) | -25 - +65 |
| Storage temperature ⁴ | (°C) | -10 - +60 |
| Operating relative humidity | (%) | 20-80, non condensing |
| IP rating | | IP30 |
| | Operating temperature ³ Storage temperature ⁴ Operating relative humidity | Storage temperature4(°C)Operating relative humidity(%) |

¹ Color-model's fps are calculated using BayerRG8 pixel format

² Measured with 24V power supply

³ Case temperature, measured on the front part of the camera body
⁴ Ambient temperature

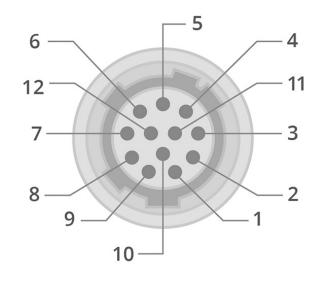
Mechanical Specifications

| Mount | | C |
|-----------------|------|--------------------------------------|
| Dimensions | (mm) | 40.5 x 40.5 x 51.2 |
| Clamping system | | 16x M3 threaded holes (on all sides) |
| Mass | (g) | 142 |

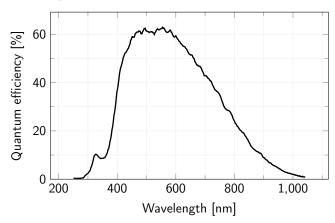
All product specifications and data are subject to change without notice to improve reliability, functionality, design or other. Photos and pictures are for illustration purposes only. Data are reported by design, actual lens performance may vary due to manufacturing tolerances.



HIROSE PINOUT



SENSOR QUANTUM EFFICIENCY



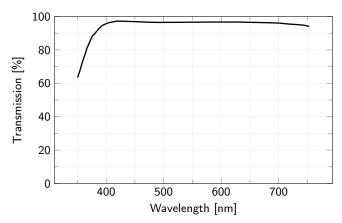
RECOMMENDED ACCESSORIES

Opto-Engineering® suggests the following accessories to power the camera:

- **CBETH003**, Ethernet cable, CAT6, industrial level, high flexible cable with screw, 5 m
- **CBGPIO001**, I/O cable, side 1 HIROSE 12 pin, side 2 cable end, 3 m
- **RT-POE15M-1AFE-R**, 15.4W Single Port Power-over-Ethernet IEEE802.3af Power Injector

| Pin | Signal |
|-----|--------------|
| 1 | GND |
| 2 | +VIN |
| 3 | Opto OUT 3 |
| 4 | Opto IN 0 |
| 5 | Opto OUT 2 |
| 6 | Opto OUT 0 |
| 7 | Opto REF GND |
| 8 | RS232 RX |
| 9 | RS232 TX |
| 10 | Opto REF V+ |
| 11 | Opto IN 1 |
| 12 | Opto OUT 1 |

FILTERS TRANSMISSION



COMPATIBLE PRODUCTS

Full list of compatible products available here.



A wide selection of innovative machine vision components.

All product specifications and data are subject to change without notice to improve reliability, functionality, design or other. Photos and pictures are for illustration purposes only. Data are reported by design, actual lens performance may vary due to manufacturing tolerances.